

DFNConf Pexip Videokonference

You need:

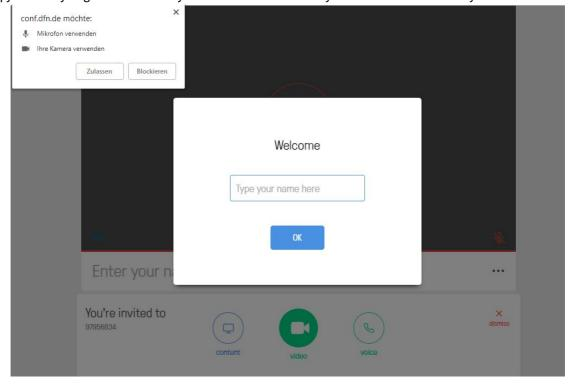
- Internet-enabled computer / laptop
- Internet access; We recommend wired internet for the maximum stability of the connection.

 W-LAN is not as stable as wired connection and has usually a significantly lower bandwidth
- External webcam if your computer / laptop doesnt have an integrated webcam
- External USB microphone or an audio interface with microphone, if your computer / laptop doesn't have an integrated microphone or if you wish to have a better audio quality
- Please use headphones to avoid acoustic feedback

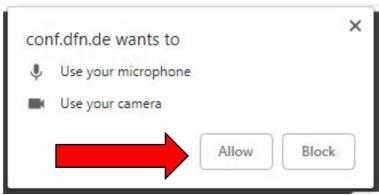
Join the Videoconference

We suggest to use Google Chrome.

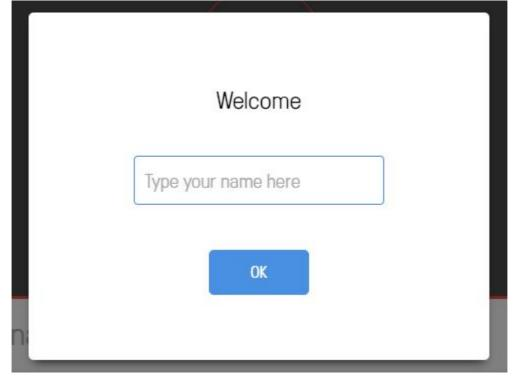
Copy the link you got sent into the your internetbrowser. Now you should see this overlay:



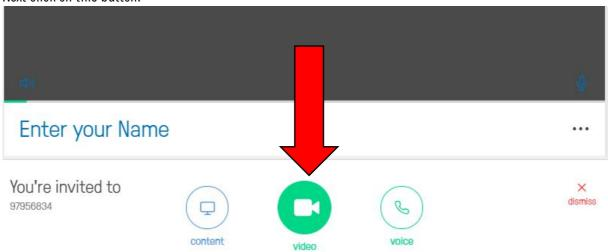
Next click on "Allow".



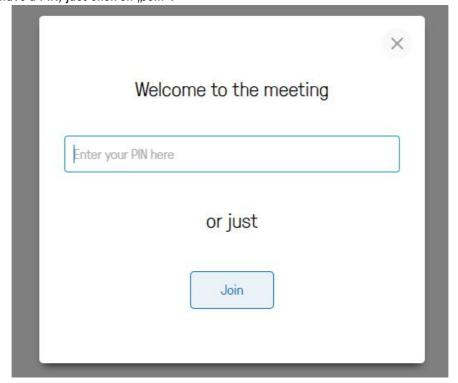
Now type a Name that is shown to the other participants in the conference and click on "OK".



Next click on this button:



Now you should be asked to enter a PIN. If you don't have a PIN, just click on "Join".





Now you should see the other participants or this picture:



Auf den Meetingveranstalter warten oder Veranstalter-PIN eingeben

If you see this picture, wait till a conference host joins.